
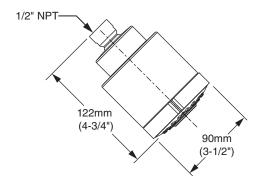


FLOWISE® MODERN 3-FUNCTION WATER SAVING SHOWERHEAD



MODEL NUMBER:

☐ 1660.613 FloWise® Modern 3-Function Water Saving Showerhead Only



GENERAL DESCRIPTION:

Showerhead adjusts from an Ultra Water Saving Turbine Spray at 1.5gpm to a Combination spray at 2.0gpm to a Full spray at 2.0gpm. Showerhead uses 40% less water when in Ultra Water Saving mode and 20% when in Combination or Full spray modes. Showerhead rated at 2.0gpm/7.6L/min. maximum flow rate. Auto Return feature always returns Showerhead to 1.5gpm Ultra Water Saving mode when water is turned off.

PRODUCT FEATURES:

Water Saving: Saves up to 40% in water usage.

Auto Return: Showerhead always starts in ultra water savings mode for maximum water savings of 40%.

Pressure Compensating Flow Control Device: Provides consistent flow over a wide pressure range.

Variety of Spray Patterns: Allows the user to select the type of spray best suited to their needs.

Easy Clean Spray Nozzles: Easily clean lime and calcium build up. Nozzles will not clog.

SUGGESTED SPECIFICATION

Showerhead shall save up to 40% in water usage. Showerhead shall always start at 1.5gpm/5.7L/min. and have multiple functions for user's personal selection. Showerhead shall have a permanent pressure compensating control device. Fitting shall be American Standard Model # 1660.613.

© 2013 AS America Inc. Revised 2/12



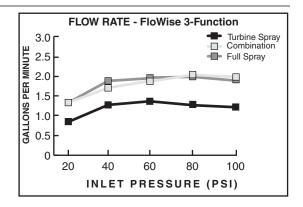
FLOWISE® MODERN 3-FUNCTION WATER SAVING SHOWERHEAD

CODES AND STANDARDS

These products meet or exceed the following codes and standards:

ASME A112.18.1 CSA 125.1





			Finish Options	
Product		Polished Chrome	PVD Satin Nickel	
Number	Description	002	295	
1660.613	FloWise® Modern 3-Function Water Saving Showerhead Only.			

Showerhead Accessories					
Product Number	Description				
1660.240	Standard Shower Arm and Flange				
1660.241	Modern Shower Arm and Flange				
1660.242	Square Cast Shower Arm				