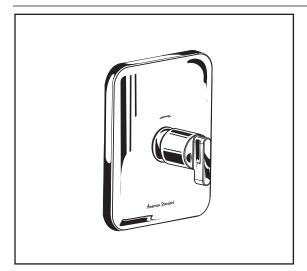
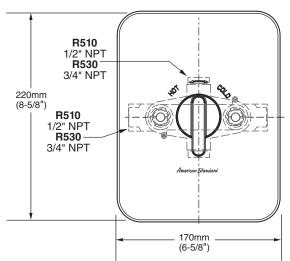


## **MOMENTS®**

## CENTRAL THERMOSTAT

LESS VOLUME CONTROL





## **GENERAL DESCRIPTION:**

Cast brass valve body. The single unit contains one handle, which sets the desired temperature. The temperature is maintained by a wax element moving a shuttle valve between hot and cold. Includes Hot Limit Safety Stop. Maximum temperature limit is 112°F. Escutcheon plate is stamped brass. Available with 1/2" or 3/4" NPT inlets and outlets. The valve has a high flow rate, ideal for mutiple outlet installations.

### **MODEL NUMBER:**

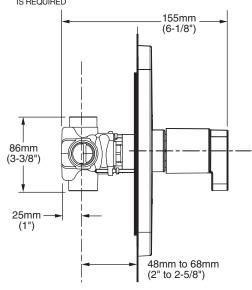
## TRIM KITS:

☐ T506.730 Central Thermostat Trim Kit Less volume control, LESS Valve.

## **ROUGH VALVES:**

- ☐ R510 Rough Valve Body only 1/2" NPT inlets/outlets. LESS Trim.
- R530 Rough Valve Body only 3/4" NPT inlets/outlets. LESS Trim.

- Requires separate on/off volume control
- When used as a Bath/Shower.
- must use separate on/off volume control for each spray outlet OR
- a diverter tub spout (requires twin ell)



## **PRODUCT FEATURES:**

Brass Casting: Highest quality faucet material for durability & long life.

Wax Thermostatic Unit: Permits shuttle valve to move between the hot and cold seats to maintain the pre-selected constant water temperature.

Back to Back Capable: Hot and cold can be reversed.

Spring-Loaded Check Valves: When the hot and cold water enters the fitting, both supplies pass through the spring-loaded check valves to prevent cross flow of hot and cold water.

Integrated Stop Valves: Ensure easy cleaning and servicing. Adjustable Hot Limit Safety Stop: Limits the amount of hot water allowed to mix with cold. Reduces the risk of accidental scalding. Maximum water temperature limit may be

reduced to 104 or 109 degrees Fahrenheit.

## SUGGESTED SPECIFICATION:

Central Thermostat shall feature a cast brass valve body. Thermostat shall be a wax element shuttle valve. Shall also feature 1/2" or 3/4" NPT inlets and outlets. Fitting shall be American Standard Model # T506.730. (Trim Kit) and R510 or R530 (Rough Valve).

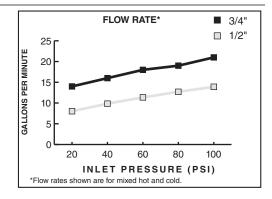


# MOMENTS® CENTRAL THERMOSTAT LESS VOLUME CONTROL

## **CODES AND STANDARDS**

These products meet or exceed the following codes and standards:

ASSE 1016 ASME A112.18.1 CSA B125



*			Finish
KITS*	Product		Polished Chrome
≥	Number	Description	002
TR	T506.730*	Central Thermostat Trim Kit. Less volume control.	

ROUGH VALVE BODIES	Product Number	Description
	R510*	Rough Valve Body less trim. 1/2" inlets/outlets.
<u> </u>	R530*	Rough Valve Body less trim. 3/4" inlets/outlets.

<sup>\*</sup>NOTE: • When used as a Bath/Shower a separate on/off volume control for each spray outlet must be used.

Requires twin ell twin ell - (must be ordered separately) for use with diverter spouts.

## \*\* ROUGH & TRIM MUST BE ORDERED SEPARATELY.

Meets the American Disabilities Act Guidelines and ANSI A117.1 Requirements for the physically challenged.

© 2013 AS America Inc. Revised 10/13

<sup>•</sup> Requires separate on/off volume control.