


MOMENTS® ON/OFF & VOLUME CONTROL VALVES



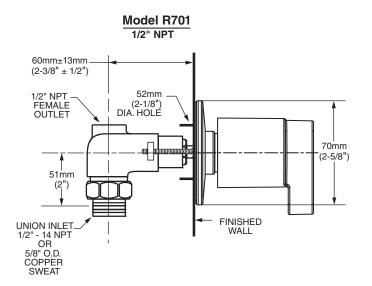
MODEL NUMBER:

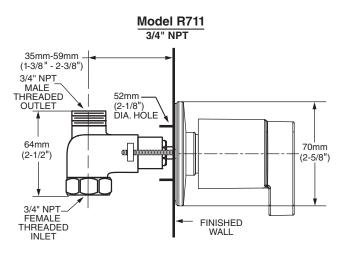
TRIM KITS:

☐ T506.700 On/Off & Volume Control Valve Trim Valve Trim ONLY. With Lever handle. L ESS Valve.

ROUGH VALVE BODIES:

- ☐ R701 On/Off & Volume Control Valve Rough 1/2" inlet/outlet. Less handle.
- R711 On/Off & Volume Control Valve Rough 3/4" inlet/outlet. Less handle.





GENERAL DESCRIPTION:

Cast brass valve body. Amarilis washerless ceramic disc valve cartridge. Choice of 1/2" or 3/4" NPT inlets and outlets. Trim is construction.

PRODUCT FEATURES:

Brass Construction: Durable - Excellent in high use applications. Ideal for prolonged contact with water.

Ceramic Disc Valve Cartridge: Assures a lifetime of drip-free performance.

SUGGESTED SPECIFICATION:

In-wall single valve shall feature a cast brass valve body. Model R701 shall feature combination 1/2" NPT threaded and direct sweat inlets. 1/2" NPT female outlet. Model R711 shall feature 3/4" female inlet. 3/4" male outlet. Shall also feature 1/4 turn washerless ceramic disc valve cartridges. Trim shall be constructed of brass. Fitting shall be American Standard Model # T506.700.____ (Trim) and R7_1 (Rough Valve Body).

© 2013 AS America Inc.

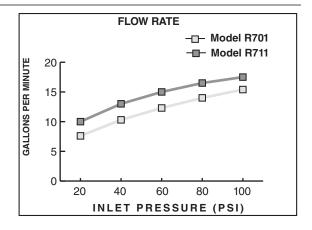


MOMENTS® ON/OFF & VOLUME CONTROL VALVES

CODES AND STANDARDS

These products meet or exceed the following codes and standards:

ASME A112.18.1 CSA B 125



*			Finish
KITS*	Product		Polished Chrome
Σ	Number	Description	002
TR	T506.700	On/Off & Volume Control Valve Trim.	

JGH VALVE BODIES	Product Number	Description
	R701	In-wall single valve. 1/2" inlet/outlet. Less handle.
RO	R711	In-wall single valve. 3/4" inlet/outlet. Less handle.

** ROUGHS AND TRIMS MUST BE ORDERED SEPARATELY.

Ė

Meets the American Disabilities Act Guidelines and **ANSI A117.1** Requirements for the physically challenged.

© 2013 AS America Inc. Revised 2/12