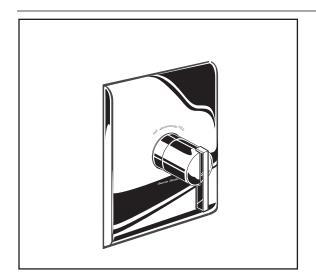
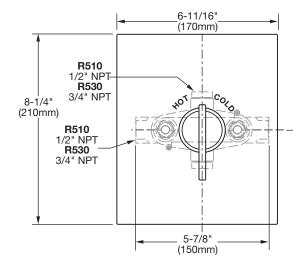
American Standard

## TIMES SQUARE<sup>™</sup> CENTRAL THERMOSTAT LESS VOLUME CONTROL





## **GENERAL DESCRIPTION:**

Cast brass valve body. The single unit contains one handle, which sets the desired temperature. The temperature is maintained by a wax element moving a shuttle valve between hot and cold. Includes Hot Limit Safety Stop. Maximum temperature limit is 112°F. Escutcheon plate is stamped brass. Available with 1/2" or 3/4" NPT inlets and outlets. The valve has a high flow rate, ideal for mutiple outlet installations.

#### MODEL NUMBER:

### TRIM KITS:

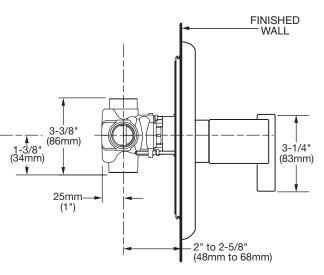
T184.730 Central Thermostat Trim Kit Less volume control. LESS Valve.

#### **ROUGH VALVES:**

- R510 Rough Valve Body only 1/2" NPT inlets/outlets. LESS Trim.
- R530 Rough Valve Body only 3/4" NPT inlets/outlets. LESS Trim.

#### NOTE:

- Requires separate on/off volume control.
  When used as a Bath/Shower:
- EITHER
- must use separate on/off volume control for each spray outlet OR
- a diverter tub spout (requires twin ell) IS REQUIRED



## **PRODUCT FEATURES:**

Brass Casting: Highest quality faucet material for durability & long life.

Wax Thermostatic Unit: Permits shuttle valve to move between the hot and cold seats to maintain the pre-selected constant water temperature.

Back to Back Capable: Hot and cold can be reversed.

Spring-Loaded Check Valves: When the hot and cold water enters the fitting, both supplies pass through the spring-loaded check valves to prevent cross flow of hot and cold water.

Integrated Stop Valves: Ensure easy cleaning and servicing.

Adjustable Hot Limit Safety Stop: Limits the amount of hot water allowed to mix with cold. Reduces the risk of accidental scalding. Maximum water temperature limit may be reduced to 104 or 109 degrees Fahrenheit.

## SUGGESTED SPECIFICATION:

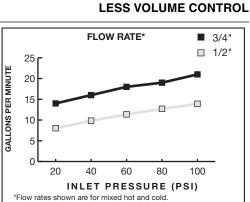
Central Thermostat shall feature a cast brass valve body. Thermostat shall be a wax element shuttle valve. Shall also feature 1/2" or 3/4" NPT inlets and outlets. Fitting shall be American Standard Model # T184.730. (Trim Kit) and R510 or R530 (Rough Valve).

American Standard

# **CODES AND STANDARDS**

These products meet or exceed the following codes and standards:

ASSE 1016 ASME A112.18.1 CSA B125



*			Finish C	Options
KITS*	Product		Polished Chrome	PVD Satin Nickel
Σ	Number	Description	002	295
TR	T184.730 <sup>*</sup>	Central Thermostat Trim Kit. Less volume control.		

ALVE ES	Product	
ROUGH V BODI	Number	Description
	R510 <sup>*</sup>	Rough Valve Body less trim. 1/2" inlets/outlets.
	R530 <sup>*</sup>	Rough Valve Body less trim. 3/4" inlets/outlets.

**\*NOTE:** • When used as a Bath/Shower a separate on/off volume control for each spray outlet must be used.

Requires twin ell twin ell - (must be ordered separately) for use with diverter spouts.

• Requires separate on/off volume control.

## \*\* ROUGH & TRIM MUST BE ORDERED SEPARATELY.

Meets the American Disabilities Act Guidelines and **ANSI A117.1** Requirements for the physically challenged.