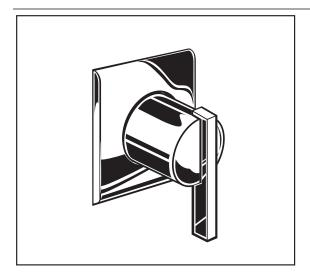


TIMES SQUARE™ ON/OFF & VOLUME CONTROL VALVES



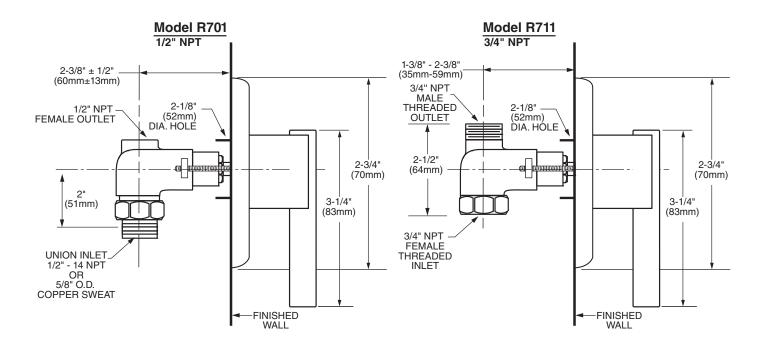
MODEL NUMBER:

TRIM KITS:

☐ T184.700 On/Off & Volume Control Valve Trim Valve Trim ONLY. LESS Valve.

ROUGH VALVE BODIES:

- R701 On/Off & Volume Control Valve Rough 1/2" inlet/outlet. Less handle.
- ☐ R711 On/Off & Volume Control Valve Rough 3/4" inlet/outlet. Less handle.



GENERAL DESCRIPTION:

Cast brass valve body. Amarilis washerless ceramic disc valve cartridge. Choice of 1/2" or 3/4" NPT inlets and outlets. Trim is brass construction.

PRODUCT FEATURES:

Brass Construction: Durable - Excellent in high use applications. Ideal for prolonged contact with water.

Ceramic Disc Valve Cartridge: Assures a lifetime of drip-free performance.

SUGGESTED SPECIFICATION:

In-wall single valve shall feature a cast brass valve body. Model R701 shall feature combination 1/2" NPT threaded and direct sweat inlets. 1/2" NPT female outlet. Model R711 shall feature 3/4" female inlet. 3/4" male outlet. Shall also feature 1/4 turn washerless ceramic disc valve cartridges. Trim shall be constructed of brass. Fitting shall be American Standard Model # T184.700.____ (Trim) and R7_1 (Rough Valve Body).

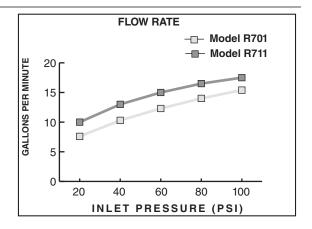


TIMES SQUARE™ ON/OFF & VOLUME CONTROL VALVES

CODES AND STANDARDS

These products meet or exceed the following codes and standards:

ASME A112.18.1 CSA B 125



*			Finish (Options
KITS*	Product		Polished Chrome	PVD Satin Nickel
≥	Number	Description	002	295
TR	T184.700	On/Off & Volume Control Valve Trim.		

ROUGH VALVE BODIES	Product Number	Description
	R701	In-wall single valve. 1/2" inlet/outlet. Less handle.
	R711	In-wall single valve. 3/4" inlet/outlet. Less handle.

** ROUGHS AND TRIMS MUST BE ORDERED SEPARATELY.

Meets the American Disabilities Act Guidelines and ANSI A117.1 Requirements for the physically challenged.