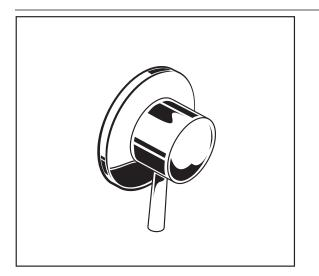


# SERIN<sup>®</sup> ON/OFF & VOLUME CONTROL VALVES



### MODEL NUMBER:

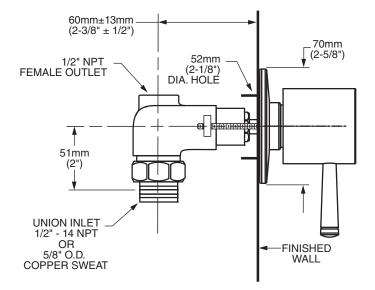
#### TRIM KITS:

□ T064.700 On/Off & Volume Control Valve Trim Valve Trim ONLY. L ESS Valve.

## **ROUGH VALVE BODIES:**

- R701 On/Off & Volume Control Valve Rough 1/2" inlet/outlet. Less handle.
- **R711 On/Off & Volume Control Valve Rough** 3/4" inlet/outlet. Less handle.

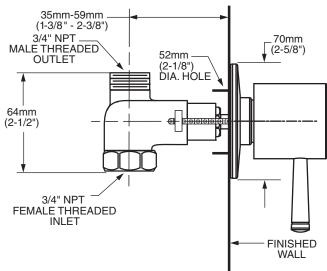




# **GENERAL DESCRIPTION:**

Cast brass valve body. Amarilis washerless ceramic disc valve cartridge. Choice of  $1/2^{"}$  or  $3/4^{"}$  NPT inlets and outlets. Trim is brass construction.

## Model R711 3/4" NPT



# **PRODUCT FEATURES:**

**Brass Construction:** Durable - Excellent in high use applications. Ideal for prolonged contact with water.

**Ceramic Disc Valve Cartridge:** Assures a lifetime of drip-free performance.

## SUGGESTED SPECIFICATION:

In-wall single valve shall feature a cast brass valve body. Model R701 shall feature combination 1/2" NPT threaded and direct sweat inlets. 1/2" NPT female outlet. Model R711 shall feature 3/4" female inlet. 3/4" male outlet. Shall also feature 1/4 turn washerless ceramic disc valve cartridges. Trim shall be constructed of brass. Fitting shall be American Standard Model # T064.700.\_\_\_\_ (Trim) and R7\_1 (Rough Valve Body).

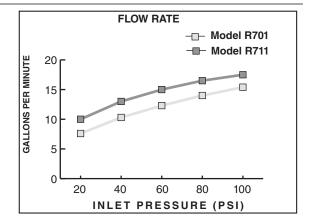
American Standard

# SERIN<sup>®</sup> ON/OFF & VOLUME CONTROL VALVES

# **CODES AND STANDARDS**

These products meet or exceed the following codes and standards:

#### ASME A112.18.1 CSA B 125



*			Finish 0	Options
KITS*	Product		Polished Chrome	PVD Satin Nickel
Σ	Number	Description	002	295
TR	T064.700	On/Off & Volume Control Valve Trim.		

ih valve Odies	Product Number	Description
	R701	In-wall single valve. 1/2" inlet/outlet. Less handle.
RO	R711	In-wall single valve. 3/4" inlet/outlet. Less handle.

## \*\* ROUGHS AND TRIMS MUST BE ORDERED SEPARATELY.

A Meets the American Disabilities Act Guidelines and **ANSI A117.1** Requirements for the physically challenged.